

Input voltage	Output voltage	Output current	Output power	Efficiency	Size
36-75V DC	5V DC	20 Amps	100 Watts	91%	110*70*23mm



The WGI20-48S05L is an isolated DC-DC converter that uses a synchronous rectification technology, and features high efficiency and power density. It has the dimensions of 110mm x 70mm x 23mm (4.33 in. x 2.76 in. x 0.91 in) and provides the rated output voltage of 5 V and the maximum output current of 20 A.

Features

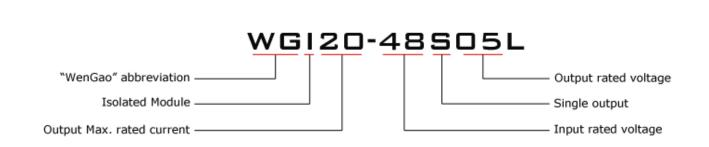
- Design meeting RoHS / CE
- \bullet High efficiency: 91% (@ 48Vin, 25 $^\circ\!\!\mathbb{C}$)
- Isolated between input and output
- Internal capacitor: NCC & NICHICON (high reliability)
- 100% full load burn-in test
- Short circuit, Over load, Over temperature, **Reverse** protections
- Waterproof level IP65

Model naming method

• 2 Years warranty

Applications

- Industrial
- Alternative Energy
- Golf Cart & Forklift
- Military
- Electromotor
- Telecommunications
- Boat & Yacht
- Medical and so on.





Electrical Specifications

Conditions: TA = 25° C (77° F), Airflow = 1.0 m/s (200 LFM), Vin = 48 V, Vout = 5 V , unless otherwise specified.						
Parameter	Min.	Тур.	Max.	Units	Remarks	
Absolute maximum rati	ngs					
Operating ambient						
temperature	-40	-	+55	°C		
Shell ambient						
temperature	-40	-	80	°C		
Storage temperature	-55	-	100	°C		
Operating humidity	5	-	95	%	Non-condensing	
Atmospheric pressure	62	-	106	Кра		
Altitude	-	-	4000	m		
Cooling way	-	-	-		Natural cooling	
Input characteristics	<u> </u>	<u>I</u>		I		
Input voltage	36	48	75	V	-	
Max. input voltage	-	-	78	V	Continuous	
Undervoltage shutdown	30	31.5	35	V	Automatic recovery	
Undervoltage recovery	31	34	36	V	Automatic recovery	
Max. input current	-	-	4	А	Vin = 36V; Iout = 20A	
No load current	-	80	300	mA	Vin = 48V	
Positive electrode cable	-	16	-	AWG	recommend	
Negative electrode cable	-	16	-	AWG	recommend	
Enable PIN cable	-	-	-	AWG	None	
Fuse	-	7.5	-	A		
Output characteristics						
Efficiency	-	91	-	%	Vin = 48V; Iout = 20A	
, Output voltage	4.90	5.0	5.10	V	Vin = 48V; Iout = 20A	
Regulator accuracy	-	±2	-	%		
Voltage regulation	-	±2	-	%		
Load Regulation	-	±2	-	%		
Overvoltage protection	5.80	6.0	6.50	V	Hiccup mode	
Output current	0	_	20	A		
Overcurrent protection	21	23	27	Α		
External capacitance	0	1000	6000	μF		
					Vin = 36-75 V;	
Output ripple and noise	-	30	150	mVp-p	Oscilloscope bandwidth: 20 MHz;	
Output voltage rise time	-	8	20	mS	· · ·	
Boot delay time	-	30	60	mS		
Out voltage overshoot	-	-	5	%		
Over temperature						
protection	-	-	85	°C	Shell temperature, @ 80° C Restore working	
					Long-term (4 hours) short circuit is not	
Short circuit protection	-	-	-		damaged, Hiccup mode	
Positive electrode cable	-	14	-	AWG	recommend	
Negative electrode cable	-	14	-	AWG	recommend	
J			<u> </u>			

Shenzhen Wengao Electronic Co., Ltd reserves the copyright and right of final interpretation.



Safety and EMC features

Survey and Erro reactions						
	Input to Output	≥1500	V	Leakage current \leq 10mA, 1min,		
Anti-electric Strength	Input to Shell	≥1500	V			
	Output to Shell	≥500	V	no breakdown, no arcing		
	Input to Output		MΩ	Test voltage = 500V		
Insulation resistance	Input to Shell	≥50				
	Output to Shell					
Other characteristics						
Weight	≤250		g			
Package	Color box					
MTBF	≥200,000		Н	Vin = 48V; Iout = 20A		
Switching frequency	250±30		KHz			

Characteristic Curves

Conditions: TA = 25° C (77° F), Vin = 48 V, Vout = 5 V , unless otherwise specified.



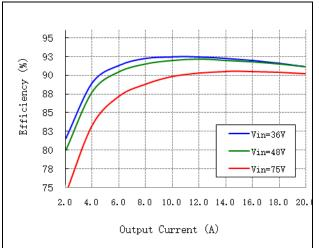
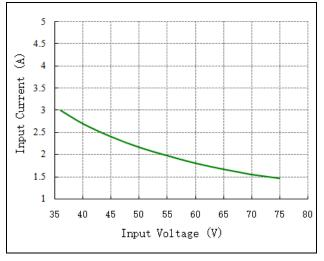


Figure 2, Power dissipation 11 Vin=36V € 10 Vin=48V Power Dissipation 9 Vin=75V 8 7 6 5 4 3 4.0 6.0 8.0 10.0 12.0 14.0 16.0 18.0 20.0 2.0 Output Current (A)

Figure 3, Input V-I





Typical Waveforms

Conditions: TA = 25° C (77° F), Vin = 48 V, unless otherwise specified.

Figure 4, 25% - 50% load dynamic

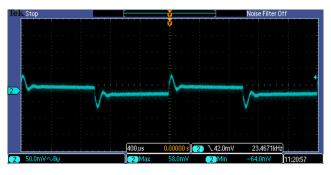


Figure 6, Output voltage established (Iout = 10A)

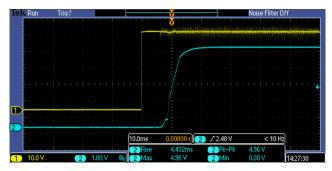


Figure 5, 50% - 75% load dynamic

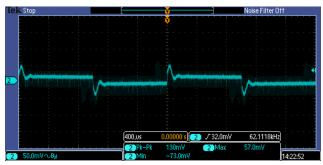
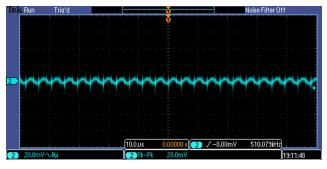


Figure 7, Output ripple & noise (Iout = 10A)

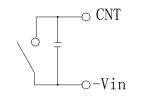


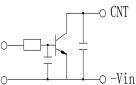
Feature Description

Remote On/Off (CNT) (Optional function)

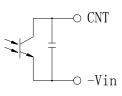
Logic Enable	Low level (0 - 1.5Vdc)	High level (3.5 - 75Vdc)	Left open
Negative logic	On	Off	Off

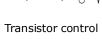
Various circuits for driving the CNT

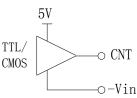




Simple control







Isolation control



Input Undervoltage Protection

The converter will shut down after the input voltage drops below the under voltage protection threshold for shutdown. The converter will start to work again after the input voltage reaches the input under voltage protection threshold for startup. For the Hysteresis, see the Protection characteristics.

Output Overcurrent Protection

The converter equipped with current limiting circuitry can provide protection from an output overload or short circuit condition. If the output current exceeds the output overcurrent protection set point , the converter enters hiccup mode. When the fault condition is removed, the converter will automatically restart.



Overtemperature Protection

A temperature sensor on the converter senses the average temperature of the module. It protects the converter from being damaged at high temperatures. When the temperature exceeds the over temperature protection threshold, the output will shut down. It will allow the converter to turn on again when the temperature of the sensed location falls by the value of Over temperature Protection Hysteresis

Reverse Protection

Reverse voltage protection circuits prevent damage to power supplies and electronic circuits in the event of a reverse voltage applied at the input terminals. The protection ensures that the components are not damaged by accidental swap of the power supply connections.

Output Overvoltage Protection

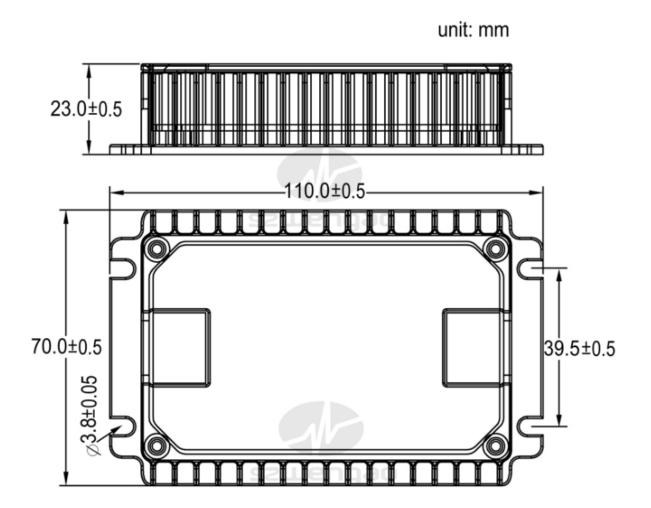
When the voltage directly across the output pins exceeds the output overvoltage protection threshold, the converter will enter hiccup mode. When the fault condition is removed, the converter will automatically restart.

Thermal Consideration

Sufficient airflow should be provided to help ensure reliable operating of the WGI20-48S05L.

Therefore, thermal components are mounted on the top surface of the WGI20-48S05L to dissipate heat to the surrounding environment by conduction, convection and radiation. Proper airflow can be verified by measuring the temperature at the middle of the base plate. Middle of the shell





Shenzhen Wengao Electronic Co., Ltd

A: 2/F A, Bldg.A2, Anle Ind. Hangcheng RD., Xixiang Street, Baoan Dist., Shenzhen, China 518102 T: +86 755 29418061 F: +86 755 29418061 E: <u>info@wengaoelec.com</u> W: <u>www.wengaoelec.com</u>