


Input voltage	Output voltage	Output current	Output power	Efficiency	Size
10-20V DC	48V DC	20 Amps	960 Watts	96.8%	140*120*42.5mm



The WG-12S4820M is a Non-isolated DC-DC converter that uses a synchronous rectification technology, and features high efficiency and power density. It has the dimensions of 140mm x 120mm x 42.5mm (5.51 in. x 4.72 in. x 1.67 in) and provides the rated output voltage of 48V and the maximum output current of 20A.

Peatures

- Design meeting RoHS / CE
- High efficiency: 96.8% (@48Vin, 25° C)
- Non-isolated between input and output
- 100% full stable current output
- Support -30 °C environment
- 100% full load burn-in test
- OT, OL, LV protections
- Waterproof level IP67
- 2 Years warranty

Applications

- Industrial
- Alternative Energy
- Golf Cart
- Forklift & Cars
- Electromotor
- Telecommunications
- Boat & Yacht
- Medical
- LED Marketplaces and so on.

Model naming method

WG-12S4820M

- WG : "szwengao" company name
- 12 : Input rated voltage
- **S** : Single output type
- 48 : Output voltage
- 20 : Output current
- M : Type of shell



Electrical Specifications

Conditions: TA = 25 °C (77°F), Airflow = 1 m/s (200LFM), Vin =12V, Vout =48V, unless otherwise specified.					
Parameter	Min.	Тур.	Max.	Units	Remarks
Absolute maximum rati	ngs				
Operating ambient	-30		+50	°C	
temperature	-30	-	+50	٠L	
Shell ambient	-30	_	80	°C	
temperature	50		00	C	
Storage temperature	-55	-	100	°C	
Operating humidity	5	-	95	%	Non-condensing
Atmospheric pressure	62	-	106	Кра	
Altitude	-	-	4000	m	
Cooling way	-	-	-		Natural cooling
Input characteristics					
Input voltage	10	12	20	V	-
Max. input voltage	-	-	23	V	Continuous
Undervoltage shutdown	9.3	9.5	9.8	V	Automatic recovery
Undervoltage recovery	10.2	10.6	11	V	Automatic recovery
Max. input current	-	-	102	А	Vin =10V; Iout =20A
No load current	-	120	200	mA	Vin =12V
Positive electrode cable	4	-	-	AWG	If the wire length is greater than 50cm, it is
Negative electrode cable	4	-	-	AWG	recommended to use a thicker wire diameter.
Enable PIN cable	-	NA	-	AWG	If the product has this feature
Fuse	120	-	-	А	Input positive has built-in fuse
Output characteristics					
Efficiency	-	96.8%	-	%	Vin =12V; Iout =20A
Output voltage	47.6	48	48.4	V	Vin =12V; Iout =20A
Regulator accuracy	-	±2	-	%	
Voltage regulation	-	±1	-	%	
Load Regulation	-	±1	-	%	
Overvoltage protection	-	NA	-	V	
Output current	0	-	20	А	Vin =10-20V
Overcurrent protection	32	33	34	А	Vin=12V
External capacitance	-	NA	-	μF	Don't need
Output ripple and noise	-	452	700	mVp-p	Vin =10-20V; Iout=20A,
	_	452	700	πνρ-ρ	Oscilloscope bandwidth: 20 MHz
Output voltage rise time	-	101	300	mS	
Boot delay time	-	106	300	mS	
Out voltage overshoot	-	-	3	%	Vin =12V, 50%-75% Load step
Over temperature	-	_	105	°C	Shell temperature
protection			105		
Short circuit protection	-	NO	-		Boost converter can't short circuit for output
Positive electrode cable	10	-	-	AWG	If the wire length is greater than 50cm, it is
Negative electrode cable	10	-	-	AWG	recommended to use a thicker wire diameter.

Shenzhen Wengao Electronic Co., Ltd reserves the copyright and right of final interpretation.



Safety and EMC features

Survey and Eric reatarcs					
	Input to Output	-	V		
Anti-electric Strength	Input to Shell	≥500	V	Leakage current \leq 3.5mA, 1min,	
	Output to Shell	≥500	V	no breakdown, no arcing	
	Input to Output		MΩ	Test voltage = 500V	
Insulation resistance	Input to Shell	≥10			
	Output to Shell				
Other characteristics					
Weight	≤ 1.2		kg		
Package	White box				
MTBF	≥200,000		Н	Vin= 12V; Iout= 20A	
Switching frequency	80±10		KHz		

Characteristic Curves

Conditions: TA = 25°C (77°F), Vin = 12V, Vout = 48V, unless otherwise specified.

Figure 1, Efficiency

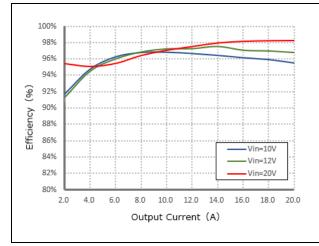


Figure 2, Power dissipation

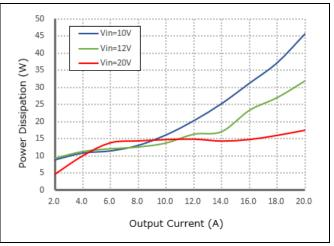
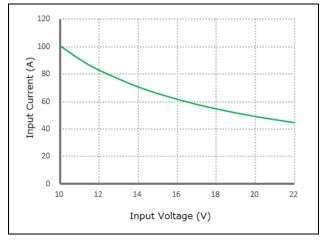


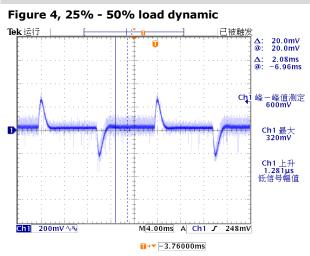
Figure 3, Input V-I, Iout=20A

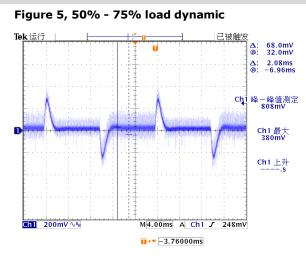




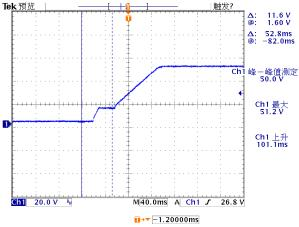
Typical Waveforms

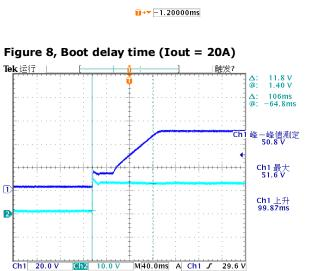
Conditions: TA = 25° C (77° F), Vin = 12V, unless otherwise specified.





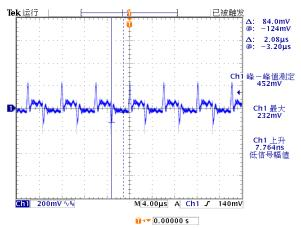






II→▼ 0.00000 s

Figure 7, Output ripple & noise (Iout = 20A)



Shenzhen Wengao Electronic Co., Ltd reserves the copyright and right of final interpretation.

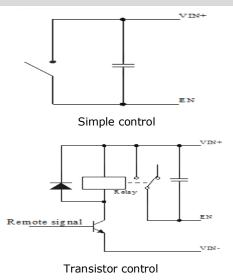


Feature Description

Remote	On/Off	(EN)	(Optional)

Logic Enable	Low level (0 - 10Vdc)	High level (10-20Vdc)	Left open			
Positive logic	Off	On	Off			

Various circuits for driving the EN



Overtemperature Protection

A temperature sensor on the converter senses the average temperature of the module. It protects the converter from being damaged at high temperatures. When the temperature exceeds the over temperature protection threshold, the output will shut down. It will allow the converter to turn on again when the temperature of the sensed location falls by the value of Over temperature Protection Hysteresis

Input Undervoltage Protection

The converter will shut down after the input voltage drops below the under-voltage protection threshold for shutdown. The converter will start to work again after the input voltage reaches the input under voltage protection threshold for startup. For the Hysteresis, see the Protection characteristics.

Output Overcurrent Protection

The converter equipped with current limiting circuitry can provide protection from an output overload or short circuit condition. If the output current exceeds the output overcurrent protection set point, the converter enters hiccup mode. When the fault condition is removed, the converter will automatically restart.

Wiring Instructions

The input and output of this product is terminals. The user should ensure that the input and output wires and terminals are connected reliably, and pay attention to the wire diameter to meet the requirements of the power supply current. If the cable to be used is long, it needs Considering the voltage drop of the wire, if the voltage drop is too large, the voltage output at the load end may not meet the load demand. In this case, consider using a thicker wire diameter or reducing the length of the wire. Generally, if long wiring is required. Long line should be used on the side where the current is relatively small. For example, this product is a step-down product, so long lines should be used on the input side.



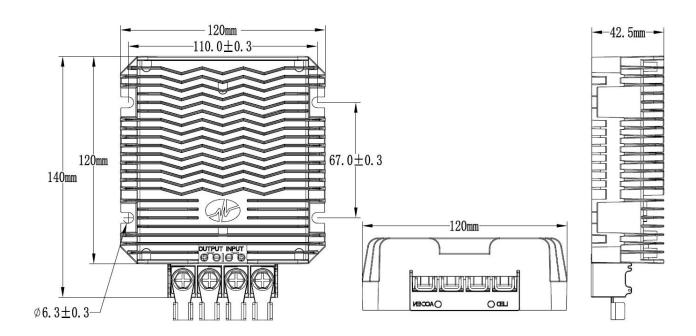
Thermal Consideration

Sufficient airflow should be provided to help ensure reliable operating of the WG-12S4820M

Therefore, thermal components are mounted on the top surface of the WG-12S4820M to dissipate heat to the surrounding environment by conduction, convection, and radiation. Proper airflow can be verified by measuring the temperature at the middle of the base plate.



Dimension (unit: mm)



Shenzhen Wengao Electronic Co., Ltd

A: 2/F A, Bldg.A2, Anle Ind. Hangcheng RD., Xixiang Street, Baoan Dist., Shenzhen, China 518102T: +86 755 29418061F: +86 755 29418061E: info@wengaoelec.comW: www.wengaoelec.com