


Input voltage	Output voltage	Output current	Output power	Efficiency	Size
10-20V DC	48V DC	3 Amps	144 Watts	95%	74*74*32mm



The WG-12S4803 is a Non-isolated DC-DC converter that uses a synchronous rectification technology, and features high efficiency and power density. It has the dimensions of $74 \, \text{mm} \times 74 \, \text{mm} \times 32 \, \text{mm}$ (2.91 in. $\times 2.91$ in. $\times 1.26$ in) and provides the rated output voltage of $48 \, \text{V}$ and the maximum output current of $3 \, \text{A}$.

Features

- Design meeting RoHS / CE
- \bullet High efficiency: 95% (@ 12Vin, 25°C)
- Import capacitors, high reliability
- Non-isolated between input and output
- Support -40 °C environment
- 100% full load burn-in test
- Over load, Low voltage protections
- Die-cast aluminum shell, epoxy potting
- Waterproof level IP68
- 1 Year warranty

Applications

- Industrial
- Alternative Energy
- Golf Cart
- Forklift
- Electromotor
- Telecommunications
- Boat & Yacht
- RVs/EV
- LED Marketplaces and so on.

Model naming method

WG-12S4803

WG: "szwengao" company name

12: Input voltage

S: Single output type

48: Output voltage

03: Output current



Electrical Specifications

Conditions: TA = 25 °C (77°F), Airflow = 1 m/s (200LFM), Vin =12V, Vout =48V, unless otherwise specified.

Parameter	Min.	Тур.	Max.	Units	Remarks	
Absolute maximum rati	ngs					
Operating ambient						
temperature	-40	-	+55	°C		
Shell ambient						
temperature	-40	-	80	°C		
Storage temperature	-55	-	100	°C		
Operating humidity	5	-	95	%	Non-condensing	
Atmospheric pressure	62	-	106	Кра		
Altitude	-	-	4000	m		
Cooling way	-	-	-		Natural cooling	
Input characteristics						
Input voltage	10	12	20	V	-	
Max. input voltage	-	-	20	V	Continuous	
Undervoltage shutdown	9.7	9.9	10.1	V	Automatic recovery	
Undervoltage recovery	10.0	10.5	11.0	V	Automatic recovery	
Max. input current	-	-	15.1	Α	Vin =10.2V; Iout =3A	
No load current	-	114	150	mA	Vin =12V	
Positive electrode cable	14	-	-	AWG	If the wire length is greater than 50cm, it is	
Negative electrode cable	14	-	-	AWG	recommended to use a thicker wire diameter.	
Enable PIN cable	-	NA	-	AWG	If the product has this feature	
Fuse	-	30	-	А	Input positive has built-in fuse	
Output characteristics						
Efficiency	-	95	-	%	Vin =12V; Iout =3A	
Output voltage	47.8	48.0	48.4	V	Vin =12V; Iout =3A	
Regulator accuracy	-	±3	-	%		
Voltage regulation	-	±1	-	%		
Load Regulation	-	±1	-	%		
Overvoltage protection	-	NA	-	V		
Output current	0	-	3	Α		
Overcurrent protection	6	7	8	Α	Vin=12V	
External capacitance	-	NA	-	μF	Don't need	
Output ripple and noise	-	580	700	mVp-p	Vin =10-20V; Iout=3A,	
Output ripple and noise					Oscilloscope bandwidth: 20 MHz	
Output voltage rise time	-	15	20	mS		
Boot delay time	-	5	20	mS		
Out voltage overshoot	-	-	3	%	Vin =12V, 50%-75% Load step	
Over temperature	_	NA	_	°C	Shell test	
protection				<u> </u>		
Short circuit protection	-	NA	-		Output can't shorted for boost converters	
Positive electrode cable	16	-	-	AWG	If the wire length is greater than 50cm, it is	
Negative electrode cable	16	-	-	AWG	recommended to use a thicker wire diameter.	

Safety and EMC features					
Anti-electric Strength	Input to Output	-	V	Looke a sument < 2 Front Insin	
	Input to Shell	≥500	V	Leakage current ≤ 3.5mA, 1min,	
	Output to Shell	≥500	V	no breakdown, no arcing	
	Input to Output		МΩ		
Insulation resistance	Input to Shell	≥10		Test voltage = 500V	
	Output to Shell				
Other characteristics					
Weight	≤ 300		g		
Package	White box				
MTBF	≥200,000		Н	Vin= 12V; Iout= 3A	
Switching frequency	100±10		KHz		

Characteristic Curves

Conditions: TA = 25°C (77°F), Vin = 12V, Vout = 48V , unless otherwise specified.

Figure 1, Efficiency

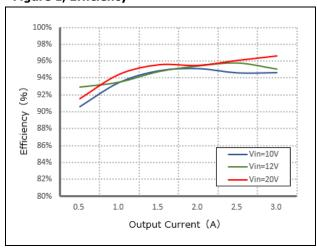


Figure 2, Power dissipation

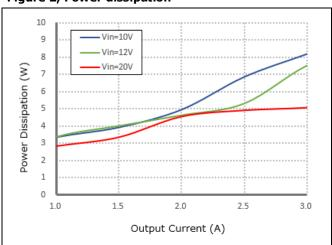
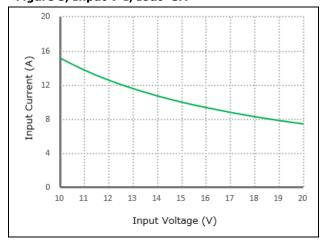


Figure 3, Input V-I, Iout=3A





Typical Waveforms

Conditions: TA = 25° C (77° F), Vin = 12V, unless otherwise specified.

Figure 4, 25% - 50% load dynamic

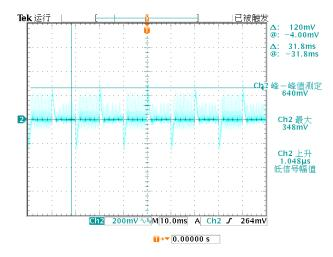


Figure 5, 50% - 75% load dynamic

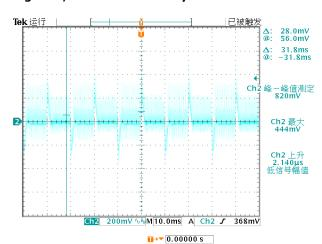


Figure 6, Output voltage established (Iout = 3A)

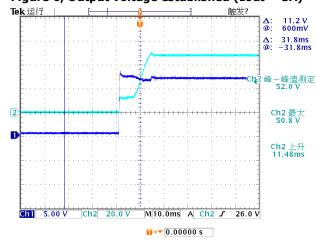
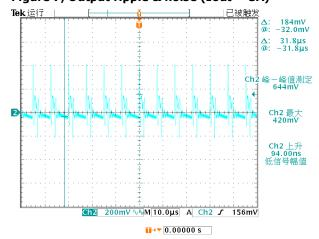


Figure 7, Output ripple & noise (Iout = 3A)





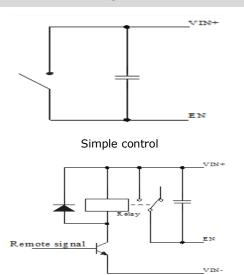


Feature Description

Remote On/Off (EN) (Optional)

Logic	Low level	High level	Left open
Enable	(0 - 10Vdc)	(10-20Vdc)	
Positive logic	Off	On	Off

Various circuits for driving the EN



Transistor control

Wiring Instructions

The input and output of this product is terminals. The user should ensure that the input and output wires and terminals are connected reliably, and pay attention to the wire diameter to meet the requirements of the power supply current. If the cable to be used is long, it needs Considering the voltage drop of the wire, if the voltage drop is too large, the voltage output at the load end may not meet the load demand. In this case, consider using a thicker wire diameter or reducing the length of the wire. Generally, if long wiring is required. Long line should be used on the side where the current is relatively small. For example, this product is a step-down product, so long lines should be used on the input side.

Input Undervoltage Protection

The converter will shut down after the input voltage drops below the under-voltage protection threshold for shutdown. The converter will start to work again after the input voltage reaches the input under voltage protection threshold for startup. For the Hysteresis, see the Protection characteristics.


Output Overcurrent Protection

The converter equipped with current limiting circuitry can provide protection from an output overload or short circuit condition. If the output current exceeds the output overcurrent protection set point, the converter enters hiccup mode. When the fault condition is removed, the converter will automatically restart.

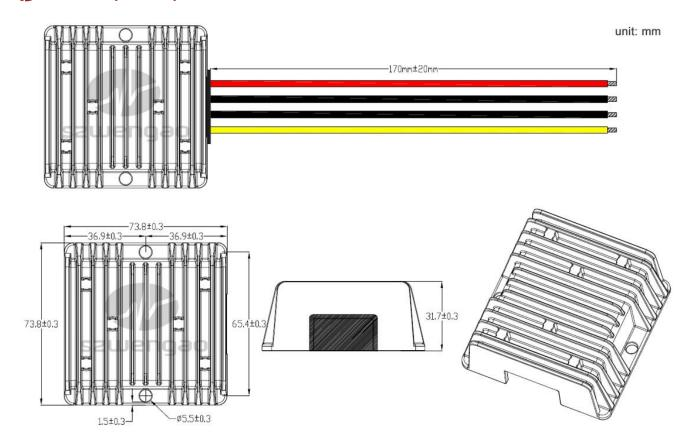
Thermal Consideration

Sufficient airflow should be provided to help ensure reliable operating of the WG-12S4803

Therefore, thermal components are mounted on the top surface of the WG-12S4803 to dissipate heat to the surrounding environment by conduction, convection, and radiation. Proper airflow can be verified by measuring the temperature at the middle of the base plate.



Dimension (unit: mm)



Shenzhen Wengao Electronic Co., Ltd

A: 2/F A, Bldg.A2, Anle Ind. Hangcheng RD., Xixiang Street, Baoan Dist., Shenzhen, China 518102

T: +86 755 29418061

F: +86 755 29418061

E: info@wengaoelec.com

W: www.wengaoelec.com